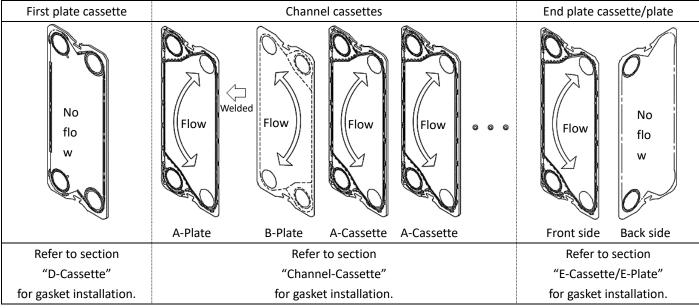
# **HISAKA** PLATE HEAT EXCHANGER

### 1. Plate Heat Exchanger (PHE) / Arrangement of heat transfer plate

PHE's plate pack consists of Heat transfer plate and Plate gasket. In this model, the plate pack consists of one plate cassette (welded two heat transfer plates) and Plate gasket.

The first plate cassette between S-Frame, L-Frame, C-Frame and E-Frame is called "D-Cassette". The end plate cassette/plate is called "E-Cassette/E-Plate". Plate cassettes between D-Cassette and E-Cassette/E-Plate are called "Channel cassette".

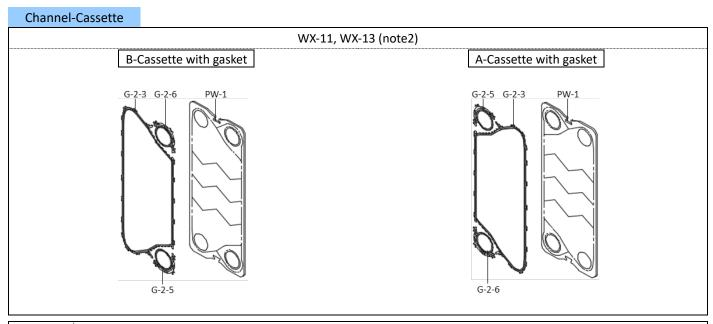
The arrangement shall follow the below illustration.



- Gasket has each type, style, size and setting position depend on PHE models.
- For gasket installation, refer to the manual "12-3-2 Replacement of Plate Gasket".
- Refer to Mixed Gasket Materials Manual for Several Composition Materials.
- For checking the model of the device you are using, refer to the manual "7 Model Description".

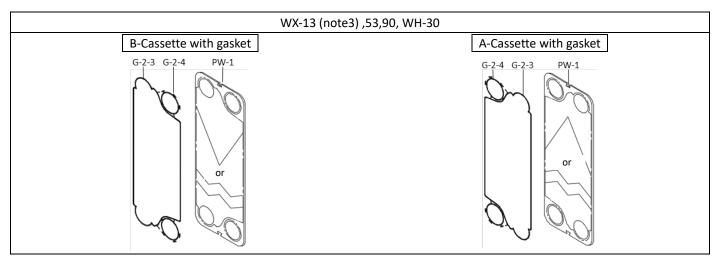
Note1) When purchase gaskets from our company, make sure the latest information because shape of gasket may change without prior notice.

## 2. Type and name of heat transfer plate and gasket.



PW-1	PLATE CASSETTE (4-HOLES)
G-2-3	PLATE GASKET (TRAPEZIUM)
G-2-5	RING GASKET L
G-2-6	RING GASKET R

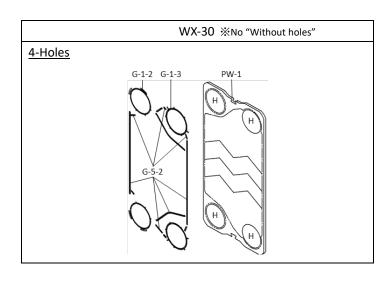
Note2) Ring Gasket material: TCG (PTFE cushion gasket)



PW-1	PLATE CASSETTE (4-HOLES)
G-2-3	PLATE GASKET (TRAPEZIUM)
G-2-4	RING GASKET

Note3) Ring Gasket material : Rubber

D-Cassette			
WX-11	WX-13	WX-53	WX-90
<u>4-Holes</u>		4-Holes	<u>4-Holes</u>
G-1-2 G-1-3 G-5	PW-1	G-2-4-1 G-1-1 PW-1	G-2-4-1 G-1-1 PW-1
Without holes	Without holes	Without holes	Without holes
G-3-1 PW-2  B  B  B  B	G-3-1-1 PW-2  B B B B B	G-3-1 G-1-1 PW-2  B B B B B	G-3-1 G-1-1 PW-2  B B B B



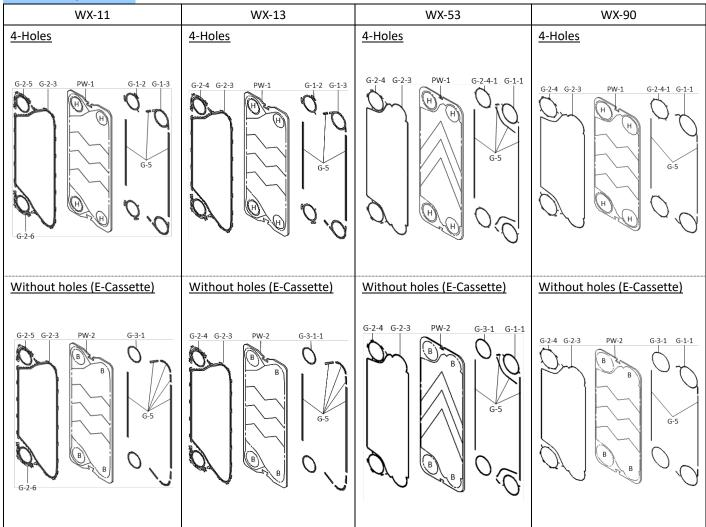
H: Hole B:Blind

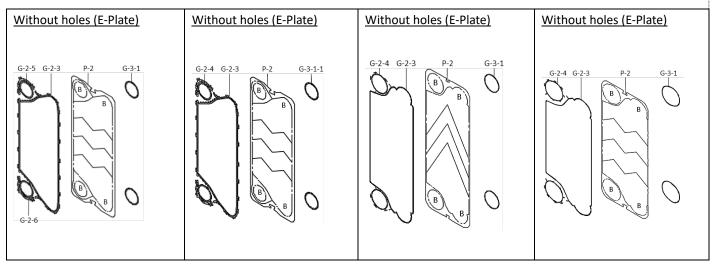
PW-1	PLATE CASSETTE (4-HOLES)	G-2-4-1	RING GASKET (CUTTING)	
PW-2	PLATE CASSETTE (WITHOUT HOLES)	G-3-1	E GASKET	
G-1-1	D GASKET	G-3-1-1	E GASKET (CUTTING)	
G-1-2	DA GASKET	G-5	C DISTANCE NAMES	
G-1-3	DB GASKET	G-5-2	S DISTANCE Note5)	

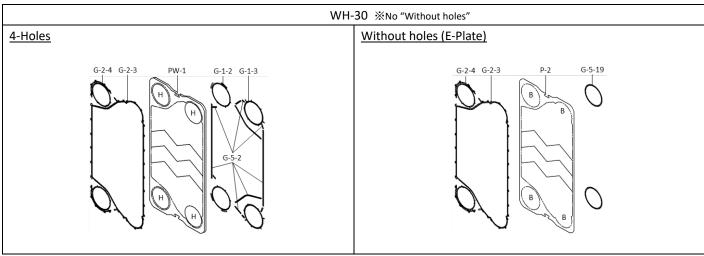
Note4) D-Cassette in the table above shows the case of A-Cassette.

Note5) For dimensions of G-5, refer to "3. S Distance (G-5) Dimension Table".

## E-Cassette/E-Plate







H: Hole B:Blind

P-2	PLATE (WITHOUT HOLES)	G-2-4-1	RING GASKET (CUTTING)
PW-1	PLATE CASSETTE (4-HOLES)	G-2-5	RING GASKET L
PW-2	PLATE CASSETTE (WITHOUT HOLES)	G-2-6	RING GASKET R
G-1-1	D GASKET	G-3-1	E GASKET
G-1-2	DA GASKET	G-3-1-1	E GASKET (CUTTING)
G-1-3	DB GASKET	G-5	
G-2-3	PLATE GASKET (TRAPEZIUM)	G-5-2	S DISTANCE Note7)
G-2-4	RING GASKET	G-5-19	

Note6) E-Cassette/E-Plate in the table above shows the case of A-Cassette/A-Plate.

Note7) For dimensions of G-5, refer to "3. S Distance (G-5) Dimension Table".

## 3. S Distance (G-5) Dimension Table

Model	D- Cassette / E- Cassette / E-Plate	Holes	Dimension [mm]	Number
			680	1
		4-Holes	580	1
			30	2
	D- Cassette /		680	1
WX-11	E- Cassette		530	1
		Without holes	140	2
			90	2
			60	2
	E-Plate	Without holes	N/A	
			720	1
		4-Holes	530	1
			70	2
	D- Cassette /		720	1
WX-13	E- Cassette		530	1
		Without holes	140	2
			70	2
			40	2
	E-Plate	Without holes	N/A	
			1410	1
	D- Cassette /	4-Holes / Without	1210	1
WX-53	E- Cassette	holes	410	2
			50	2
	E-Plate	Without holes	N/A	
	D- Cassette /	4-Holes / Without	1410	1
WX-90	E- Cassette	holes	1380	1
	E-Plate	Without holes	N/A	
			870	1
			710	1
			360	2
	D- Cassette /	4-Holes	90	2
WH-30	E- Cassette		30	2
			20	2
			15	2
		Without holes	N/A	
	E-Plate	Without holes	640	2

Note8) Cut according to the dimensions in the table, and attach according to the figure in "2. Type and name of heat transfer plate and gasket."

Note9) Notation is a representative dimension. Please install the small parts according to the actual product.

Note10) For other product information and inquiries, please refer to our website and "2 Operation and Maintenance Manual".

(HP: https://www.hisaka.co.jp/english/)

HE-MJ-0022R3 2024.4.HSK